

Quick Start Guide Sending a CareSelect referral from MedTech-32

This guide has been created to show you the key steps involved in completing a CareSelect electronic referral (or print and fax where the specialist is yet to implement a compatible system). CareSelect has been designed to make it easier for you to search, find and refer a patient to the most suitable specialist care.

1. Open the patient record

Search for the patient and open their electronic medical record (EMR) in MedTech.



2. Select the HealthLink icon

Select the HealthLink icon above the patient details banner.

ts - Install 2 [Terminal]	
<u>I</u> ools <u>U</u> tilities <u>S</u> etup M <u>a</u> nageMyHealth C <u>o</u> nnectedCare <u>C</u> AT <u>W</u> in	idow Help
r da da 🕂 Ha 🖄 11 12 🕰 ӣ	X 🖎 🗠 🔎 🛅 🙆 🔀
1 0292.1) 233445, 123456789, 1234568585	A 3 - C JDR1234 DU SFE A-! 01 Jan 1945 69 yrs Male European/Pakeha 10.00 BD

The referral launch page will display including a new search bar.

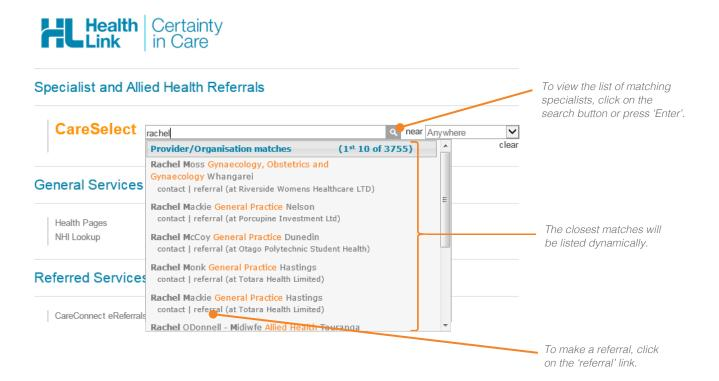
(MedTech-32 Healthlink - Projects - Install 2 [Terminal]							
	<u>File Edit Patient Module Report Tools Utilities Setup ManageMyHealth ConnectedCa</u>	are <u>C</u> AT <u>W</u> indow <u>H</u> elp						
	${}{}{}{}{}{}{}{}{}{}{}{}{}{}{}{}{}{}$							
	MOUSE Mickey (130292.1) 11 Teed Street, Newmarket, 112233445, 123456789, 1234568585	A 3 - C 01 Jan 1945 69 yrs Male	JDR1234 DU European/Pakeha 10.00	SFE A-! BD				
ſ	New HealthLink Forms (HEALTHLINK)							
Web More Audit								
	Health Certainty in Care							
Specialist and Allied Health Referrals								
	CareSelect Enter keywords, e.g. Name, Speciality, Procedu	re q near nywhere	clear					
	General Services							
	Health Pages NHI Lookup	Healthpoint NZ Guidelines Group						



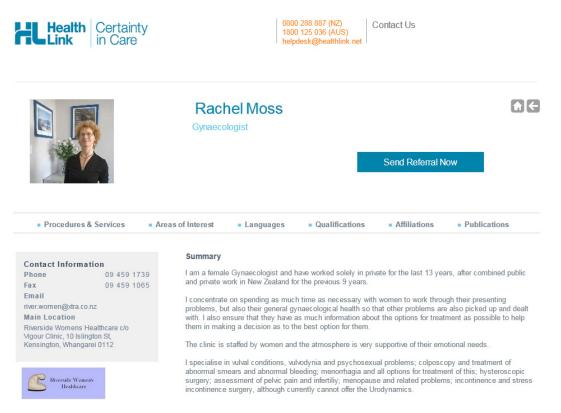
3. Use the search bar

Enter keywords in the search bar to search by name, specific specialty, interests, procedures and services, location and more.

To send a CareSelect referral, select the 'referral' link below the relevant specialist.



If a specialist has a full biography in CareSelect (called a Full Bio) this is indicated in the search result by a photo and sometimes a logo. You can click on the result to see more important relevant information. Below is an example of a Full Bio.





4. Complete the referral

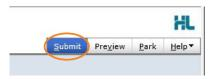
The CareSelect referral will display and is very similar in format and functionality to the DHB eReferral form.

Complete the relevant fields under each tab on the left. You can park the form if you want to work on it later.

Meb More Audit							
Riverside Women's Healthcare	chel Moss Referral						
linical Information 📷	GENERAL SURGER	Y SPECIALIST REF	ERRAL				
lo referral information provided	Referral Priority		ediate 💿 Urgent				
Attachments / <u>R</u> eports	ACC		No	~			
No files attached	Reason / provisio	onal diagnosis*	3				
Medications / Warnings Long term medication specified L medical warning specified							
Medical History Medical historyspecified Relevant history & physical examination findings* 2 Browse for Consultation Notes							
Patient Information MICKEY MOUSE, JDR1234 19yrs Disability not specified	Measurement De	tails					
Recipient / Referrer	Date	Code	Value	Date	Code	Value	
lachel Moss; Riverside Wom leferred by: Sam Entwistle							
No Different Regular GP	27/09/2013	Height	170	27/09/2013	BMI	20.8	
	27/09/2013	Weight	60		BP		

5. Submit the CareSelect referral form

Select the 'Submit' button when you are ready to send your referral to the specialist. CareSelect will send the referral electronically if the specialist has a compatible system, otherwise you will be prompted to print and fax.



If you want to print a copy of the referral, select 'Print' at the end of your submitted form, remembering to select your default printer.

Rachel Mo	oss Referi	ral	Revealer Womens Follow
Mob 02102207 13 Teed Street, Referred by: Sa	7 , Auckland Aaa am Entwistle,	yrs, NHI HUX8660 a HUX8660, Nev Millstone Family 3:48:03 (Test Re	R, F, DOB 01/11/1966, PH: Wirk 09 555 555, Hme 0800288887,
fdsa	sional diagno: ry & physical	sis: examination fin	Select Printer Add Printer CutePDF Microsoft XPS Microsoft XPS Document Writer Status: Ready Print to file Preferences Location: Comment: Find Printer
Measurement	Details		Page Range
Date	Code	Value	Image: Organization of the second
29/10/2013	Height	200	O Selection O Current Page
29/10/2013	Weight	88	C Pages: 1 Enter either a single page number or a single page range. For example, 5-12
Medication	s / Warning	js	Print Cancel Apply



6. Print a specialist's contact details

To print a contact page to hand to the patient, click on the 'contact' link either from the search bar or the search results page. Simply print the summary contact page that is displayed.

New HealthLink Forms (HEALTHLINK)					
<u>W</u> eb More Audit					
Health Certainty in Care	0800 288 887 (NZ) HL Join HealthLink helpdesk@healthlink.net contact us				
Linda Hefford Project Officer					
send referral					
Main Location EDI demo02hI					
Email linda.hefford@healthlink.net					
Physical Address HealthLink CareSelect 13-15 Teed street New market, Auckland					
add to preferred list					
<					

7. Practice sending a CareSelect referral

For training purposes or to familiarise yourself with the system, feel free to send a sample referral to HealthLink by searching for 'Linda Hefford' in the CareSelect search bar.

For all CareSelect referral queries, please call the HealthLink Customer Support Line:

Monday to Friday (except public holidays) 8am – 6pm Phone: 0800 288 887 Support email: helpdesk@healthlink.net



HealthLink Level 3, 13-15 Teed Street Newmarket Auckland 1023 New Zealand

www.healthlink.net info@healthlink.net

HealthLink delivers certainty in care to over 30,000 healthcare practitioners by integrating their computer systems and enabling them to exchange data quickly, reliably and securely.

1800 125 036 (AU) 0800 288 887 (NZ)